



Unit: 2.1 Coding

Key Learning

- To understand what an algorithm is.
- To create a computer program using an algorithm.
- To create a program using a given design.
- To understand the collision detection event.
- To understand that algorithms follow a sequence.
- To design an algorithm that follows a timed sequence.
- To understand that different objects have different properties.
- To understand what different events do in code.
- To understand the function of buttons in a program.
- To understand and debug simple programs.

Key Resources









2Dos

Free code chimp

Tools

Key Vocabulary

Action

Types of commands, which are run on an object. They could be used to move an object or change a property.

Algorithm

A precise step by step set of instructions used to solve a problem or achieve an objective.

Background

The part of the program design that shows behind everything else. It sets the scene for the story or game.

Button

An object on the screen which can be clicked on.

Collision Detection

Detecting when two characters on the screen touch each other.

Debug/Debugging

Looking for any problems in the code, fixing and testing them.

Design Mode

Used to create the look of a 2Code computer program when it is run.

Event

Something that causes a block of code to be run.

Key Pressed

Pushing down a key on the device's keyboard.

Nesting

When you write a command inside something else e.g. a block of commands could be nested inside a timer.





Unit: 2.1 Coding

Object

An element in a computer program that can be changed using actions or properties.

Predict

Say what you think will happen when a piece of code is run.

Properties

All objects have properties that can be changed in design or by writing code e.g. image, colour and scale properties.

Key Vocabulary

Run

To cause the instruction in a program to be carried out.

Scale

The size of an object in 2Code.

Scene

A visual aspect of a program.

Sequence

When a computer program runs commands in order.

Sound

This is a type of output command that makes a noise.

Test

When code is run to check that it works correctly.

Text

Typed letters on the screen.

Timer

Use this command to run a block of commands after a timed delay or at regular intervals.

When clicked/swiped

An event command. It makes code run when you click or swipe on something (or press/swipe your finger on a touchscreen).

Key Questions

What is an algorithm? Why is it useful in coding?

An algorithm is a step-by-step set of instructions used to solve a problem or achieve an objective.

A clear algorithm can help you to create code

that does what it is

supposed to do.

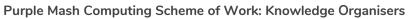
Why is it important to know there are different object types?

Different object types can do different actions. For example, in 2Code, an animal object can do actions such as up, down and stop. A turtle goes forward, backward, pen down and pen up.

If you are good at coding, you don't need to debug. Is this true?

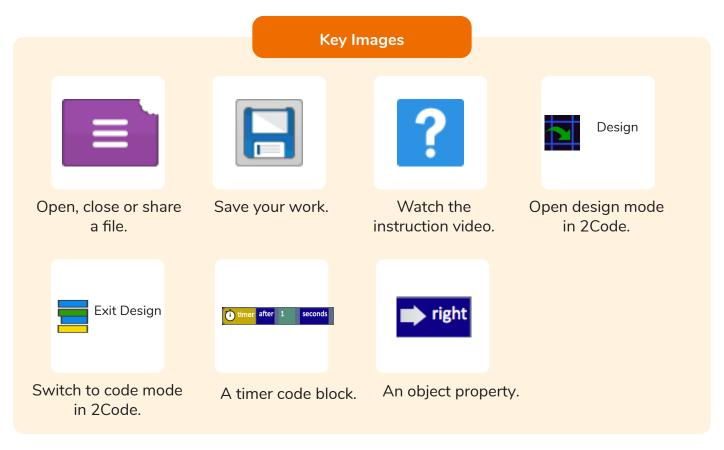
All coders need to debug to make sure that their program works correctly, and the code does what they intended. As you get better at coding, your programs will get more complex and debugging gets even more important.







Unit: 2.1 Coding





Unit: 2.2Online Safety

Key Learning

- To know how to refine searches using the Search tool.
- To use digital technology to share work on Purple Mash to communicate and connect with others locally.
- To have some knowledge and understanding about sharing more globally on the Internet.
- To introduce Email as a communication tool using 2Respond simulations.
- To understand how we should talk to others in an online situation.
- To open and send simple online communications in the form of email.
- To understand that information put online leaves a digital footprint or trail.
- To identify the steps that can be taken to keep personal data and hardware secure.

Key Resources









2Email

Key Vocabulary

Search

Look for information (in a database or the World Wide Web) using a search engine.

Displayboard

In Purple Mash, this is a tool that enables you to share work with a wide audience.

Internet

A way to send information from one computer to another anywhere in the world using technology such as phones, satellites and radio links.

Sharing

Post or repost (something) on a website.

Email

Messages distributed by electronic means from one computer user to one or more people.

Attachment

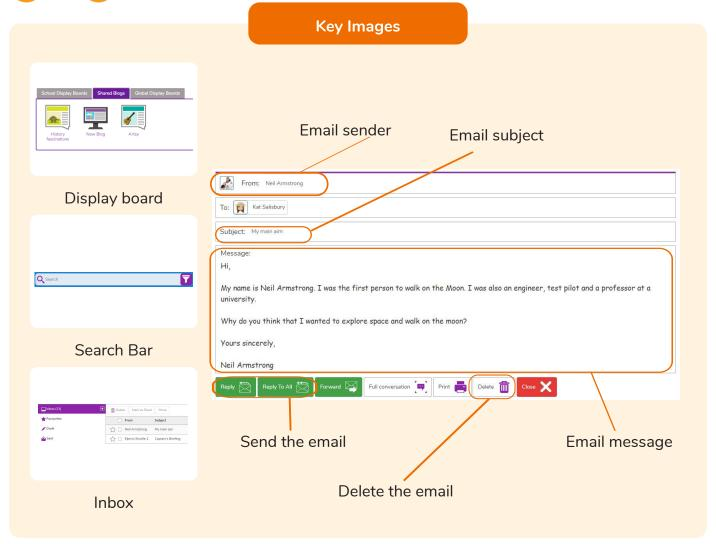
A computer file sent with an email.

Digital Footprint

The information about a person that exists on the Internet as a result of their online activity.







Key Questions

Why is a search bar useful?

The search bar on Purple
Mash or on a website
helps the user to quickly
find the resources they
are looking for.

What is an email?

An email is a way of sending messages electronically from one device to another. An email can have items such as pictures and videos attached to it.

What is meant by my Digital Footprint?

A digital footprint is a term used to describe the traces of yourself that you leave online. With every website you visit, you leave a trail or footprint showing that you've been there.





Unit: 2.3Spreadsheets

Key Learning

- To use 2Calculate image, lock, move cell, speak and count tools to make a counting machine.
- To learn how to copy and paste in 2Calculate.
- To use the totalling tools.
- To use a spreadsheet for money calculations.
- To use the 2Calculate equals tool to check calculations.
- To use 2Calculate to collect data and produce a graph.

Key Resources






Key Questions

Why would you copy and paste when using a spreadsheet?

You might want to rearrange the information in the spreadsheet. It will save you entering the same information many times if you want to repeat things in different cells.

How could a spreadsheet help you when you are planning some shopping?

You could use it to store the process and work out how much it would cost to buy the things that you wanted. Look at the graph made in 2Calculate showing the class' favourite pets. Which is the most popular?







Unit: 2.3Spreadsheets

Backspace key

Use this key to delete the character before the current cursor position.

Copy and Paste

A way to copy information from the screen into the computer's memory and paste it elsewhere without re-typing.

Columns

Vertical reference points for the cells in a spreadsheet.

Cells

An individual section of a spreadsheet grid. It contains data or calculations.

Key Vocabulary

Count Tool

In 2Calculate, this counts the number of cells with a value that matches the value of the cell to the left of the tool.

Delete key

Use this key to remove the contents of a cell.

Equals tool

Tests whether the entered calculation in the cells to the left of the tool has the correct answer in the cell to the right of the tool.

Image Toolbox

Use this to insert images into cells.

Lock tool

This tool prevents cell values being changed.

Move cell tool

This tool makes a cell's contents moveable by drag-and-drop methods.

Rows

Vertical reference points for the cells in a spreadsheet.

Speak Tool

This tool will speak the contents of a cell containing a number each time the value changes.

Spreadsheet

A computer program that represents information in a grid of rows and columns.





Unit: 2.3Spreadsheets

Key Images




Open, close or share a file



Save your work



Open a previously saved file



Increase or decrease spreadsheet size



The 2Calculate toolbox



The 2Calculate control toolbox



Move cell tool



Lock cell tool



Speak tool



Count tool




Equals



2Calculate totalling toolbox



Totalling



Copying



Unit: 2.4 Questioning

Key Learning

- To learn about data handling tools that can give more information than pictograms.
- To use yes/no questions to separate information.
- To construct a binary tree to identify items.
- To use 2Question (a binary tree database) to answer questions.
- To use a database to answer more complex search questions.
- To use the Search tool to find information.

Key Resources









2Count

2Investigate

2Question

Key Vocabulary

Pictogram

A diagram that uses pictures to represent data.

Question

A sentence written or spoken to find information.

Data

Facts and statistics collected together that can provide information.

Collate

Collect and combine (texts, information, or data).

Binary Tree

A simple way of sorting information into two categories.

Avatar

An icon or figure representing a person in a video game, Internet forum or other online format.

Database

A computerised system that makes it easy to search, select and store information.





Unit: 2.4 Questioning

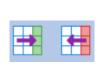
Key Images



Open, close or share information



Enter data into a pictogram



Add or delete columns in a pictogram



Add a question to sort the information in a binary tree



Give a name to the binary tree



Find information in a database



Sort, group and arrange information in a database

Key Questions

How does a Pictogram show information?

On a pictogram, data is represented by pictures. Pictograms are set out in the same way as bar charts, but instead of bars they use columns of pictures to show the numbers involved.

How is information organised in a binary tree?

On a binary tree information is organised through a series of questions that can only be answered 'yes' or 'no'. Eventually only one item is left in the category which forms the end of a branch of the binary tree.

How can a database help organise information?

A database is a way of storing information in such a way that it can easily be searched. Databases are designed to hold lots of information that would be difficult to search without using a computer.







Unit: 2.5Effective Searching

Key Learning

- To understand the terminology associated with searching.
- To gain a better understanding of searching on the Internet.
- To create a leaflet to help someone search for information on the Internet.

Key Resources





Key Vocabulary

Internet

A global computer network providing a variety of information and communication facilities, consisting of interconnected networks and computers.

Search

Look for information in a database or the World Wide Web using a search engine.

Search Engine

A program that searches for and identifies items on the World Wide Web.

Key Questions

How can I search the Internet?

The easiest way to search the Internet is using a search engine. The search engine crawls the Internet looking for answers to the search enquiry. Google is a popular search engine.





Unit: 2.6Creating Pictures

Key Learning

- To learn the functions of the 2Paint a Picture tool.
- To learn about and recreate the Impressionist style of art (Monet, Degas, Renoir).
- To recreate Pointillist art and look at the work of pointillist artists such as Seurat.
- To learn about the work of Piet Mondrian and recreate the style using the lines template.
- To learn about the work of William Morris and recreate the style using the patterns template.
- To explore surrealism and eCollage.

Key Resources





Key Vocabulary

Impressionism

The impressionist movement began in the 1860s and became most popular in the 1870s and 1880s. It differed from the common art of the time because it wasn't religious art, showing scenes from religious stories or specific events, but was just intended to capture a scene at a moment. The art gave an 'impression' of the scene.

Palette

Within computer graphics, this is the range of colours or shapes available to the user.

Pointillism

Pointillism was a development of impressionism. It was invented mainly by George Seurat and Paul Signac. Pointillist paintings are created by using small dots in different colours to build up the whole picture. Colours are placed near each other rather than mixed.

Share

An instance of posting or reposting something on a social media website or application.

Surrealism

Explored the subconscious areas of the mind. The artwork often made little sense as it was usually trying to depict a dream or random thoughts.

Template

Something that serves as a model for others to copy.





Unit: 2.6Creating Pictures

Key Images



Choose the style you want to paint in



Open, Save and Share your picture




Choose a background for your picture



Undo and redo



Zoom in and Zoom out



Outline options



Eraser and colour palettes



Fill tool and pen thickness

Key Questions

What are the main features of Impressionism?

Impressionism is a style of painting that focuses on the effects of light and atmosphere on colours and forms. Impressionist artists often used broken brush strokes.

What are the main features of Pointillism?

Pointillism is a painting technique developed by the artist George Seurat. It involves using small, painted dots to create areas of colour that together form a pattern or picture.

What are the main features of Surrealism?

Surrealistic art is characterized by dream-like visuals, the use of symbolism and collage images. Several prominent artists came from this movement, including Renee Magritte, Salvador Dali, and Max Ernst.





Unit: 2.7Making Music

Key Learning

- To make music digitally using 2Sequence.
- To explore, edit and combine sounds using 2Sequence.
- To edit and refine composed music.
- To think about how music can be used to express feelings and create tunes which depict feelings.
- To upload a sound from a bank of sounds into the Sounds section.
- To record and upload environmental sounds into Purple Mash.
- To use these sounds to create tunes in 2Sequence.

Key Resources





2Sequence

Key Vocabulary

bpm

The number of beats played in a minute.

Composition

A creative work, especially a poem or piece of music.

Digitally

By means of digital or computer technology.

Instrument

An object or device for producing musical sounds.

Music

Vocal or instrumental sounds (or both) played alone or combined.

Sound Effects (Sfx)

A sound other than speech or music made artificially for use in a play, film, or piece of music.

Soundtrack

A recording of the musical accompaniment of a film.

Tempo

The speed at which a passage of music is, or should be, played.

Volume

How loud a piece of music is.






Unit: 2.7Making Music

Key Images



Open, save and share a piece of your music



Changes the beats per minute in the music



Change the number of quavers in the music



Increase or decrease the volume of an instrument



Loop or unloop the piece of music



Choose the digital instrument to use



Play the composed tune



Delete the music

Key Questions

What is meant by digital music?

Digital music is made using a computer or other device. Digital music allows the computer to copy the sound made by instruments and combine them together to make a piece of music.

How can I change how my music sounds?

You can change how your digital music sounds in many ways. One way is to increase the tempo of the music or vary the volume of each instrument in the piece.

What is it meant by the tempo of the music?

Tempo is measured in BPM, or beats per minute. One beat every second is 60 BPM.







Key Learning

- To explore how a story can be presented in different ways.
- To make a quiz about a story or class topic.
- To make a fact file on a non-fiction topic.
- To make a presentation to the class.

Key Resources











Key Vocabulary

Concept Map (Mind Map)

A tool for organising and representing knowledge. They form a web of ideas which are all interconnected.

Node

A way to represent a concept or idea using text and/or images.

Animated

A process by which we see still pictures appear to move.

Quiz

A test of knowledge, especially as a competition between individuals or teams as a form of entertainment.

Non-Fiction

Informative or factual writing.

Presentation

A speech or talk in which a new product, idea, or piece of work is shown and explained to an audience.

Narrative

A narrative (story or tale) is any account of a series of related events or experiences. This could be fictional or non-fictional.

Audience

The people giving attention to something.







Unit: 2.8Presenting Ideas

Key Images



Open, close and share a file



Create a new 2Connect document



Node



Collaboration (working together) on or off



Choose a quiz question on 2Quiz



Play the quiz



Preview the quiz question



Change the quiz settings

Key Questions

What do we need to think about when planning a presentation?

The important thing to consider is the audience. Think about how old they are and what they would find interesting. For younger children, a presentation with pictures may be more appropriate.

Why should I plan out my presentation?

Planning out your presentation allows you to make sure you have included all the information you need to. It is easier to do this in the planning phase rather than when you have started the presentation.

